

Investec Balanced Medium Equity Portfolio

SEGREGATED DISCRETIONARY PORTFOLIO

The portfolio is managed by Investec Wealth & Investment International.

31 March 2024 - Fact Sheet



Portfolio Overview

Inception Date:

01 January 2008

Peer Group

(ASISA) South African Multi Asset Medium

Benchmark:

Equity

Base Currency:

ZAR

6.5%

Assets Under Management

R1.13 Billion

Minimum Investment:

Gross Historic Yield:

R3 000 000

Management Fee

1.25% pa quarterly in arrears (excl. VAT) (a minimum fee applies of

R12 500)

Trading Terms

On notice, subject to JSE liquidity and instrument dealing

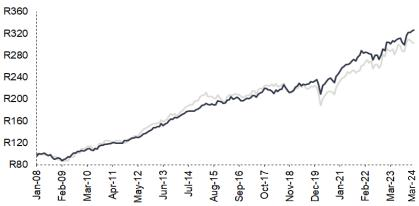
terms

Fund Characteristics and Objectives

The Investec Balanced Medium Equity Portfolio aims to deliver consistent growth of capital and income over the long term with a balanced approach to equity investment.

- The portfolio is actively managed using a "top-down" view of economies and markets to assess the relative attractiveness of equities, bonds, property and cash, and to determine an optimum exposure to offshore markets. This "topdown" view provides insight into investment themes in the equity market.
- Stock selection is based on a "bottom-up" approach, focusing both on existing and emerging blue chip companies that are likely to provide superior earnings growth and where valuations indicate that such growth can be purchased at a reasonable price.
- The portfolio meets the prudential guidelines of Regulation 28 of the Pension Funds Act. As such, equity exposure is limited to a maximum of 75%, although it is typically between 40% and 65%, with the balance invested in other asset classes such as property, bonds, cash and preference shares.

Cumulative Return Chart (ZAR, Net of fees)



- Investec Balanced Medium Equity Portfolio R302
- (ASISA) South African Multi Asset Medium Equity R327

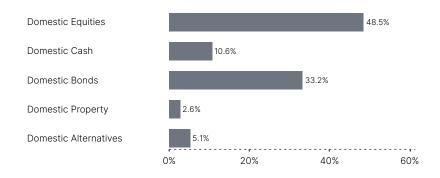
The chart represents the returns generated by a R100 investment made at inception. Investment performance is for illustrative purposes only and calculated by taking actual initial fees and ongoing fees into account for amount shown with income reinvested on reinvestment date.

Performance (Net of fees)

	3 Months	1 Year	3 Years ²	5 Years ²	10 Years ²	15 Years ²	Since inception ²	Calendar High	Calendar Low
Investec Balanced Medium Equity Portfolio	-2.5%	4.9%	7.9%	6.5%	5.5%	8.6%	7.0%	21.4%	-10.4%
(ASISA) South African Multi Asset Medium Equity	1.6%	8.7%	8.0%	7.8%	6.8%	9.0%	7.6%	14.4%	-7.5%

² Annualised | ³ In certain instances, numbers may not sum correctly due to decimal rounding | Where applicable the above information is sourced from: Investec Investment Management and Morningstar | Since Inception is: 01 January 2008 | Fact Sheet - 31 March 2024

Asset Allocation (%)³

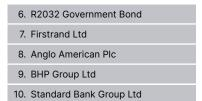


Investec Balanced Medium Equity Portfolio
As of Date 31 March 2024

Top 10 Holdings

1. R2035 Government Bond	
2. R2030 Government Bond	
3. R2037 Government Bond	
4. Naspers Ltd	
5. New Gold Issuer Ltd	

As of Date 31 March 2024





Calendar Year Return (net of fees)

	2012	2013	2014	2015	2016	2017	2018	2019	2020	2021	2022	2023
Investec Balanced Medium Equity Portfolio	21.1%	12.8%	13.7%	1.1%	2.6%	10.1%	-4.7%	4.7%	1.5%	14.7%	6.4%	11.4%
(ASISA) South African Multi Asset Medium Equity	15.8%	15.8%	9.2%	7.4%	1.5%	9.3%	-1.8%	9.5%	5.4%	17.3%	0.3%	11.3%

² Annualised | ³ In certain instances, numbers may not sum correctly due to decimal rounding | Where applicable the above information is sourced from: Investec Investment Management and Morningstar | Fact Sheet - 31 March 2024

Important information that should be considered prior to investing

The portfolios are generally medium to long term investments and the Portfolio Manager gives no guarantee with respect to the capital or the return of the portfolio. Investments in general and, derivatives, in particular, involve numerous risks, including, among others, market risk, counterparty default risk and liquidity risk. No security, financial instrument or derivative is suitable for all investors. In some cases, securities and other financial instruments may be difficult to value or sell. The price or value of such securities and instruments may rise or fall and, in some cases, investors may lose their entire principal investment. Past performance is not necessarily a guide to future performance. Returns and benefits are dependent on the performance of underlying assets and other variable market factors and are not guaranteed. Levels and basis for taxation may change. Exchange rate fluctuations may have an adverse effect on the value of certain investments. The Portfolio Manager has a right to close the portfolio to new investors in order to manage it more efficiently where required.

Statutory Legal Information

Investec Wealth & Investment International Proprietary Limited. Registration No.1972/008905/07. Member of the JSE Equity, Equity Derivatives, Currency Derivatives, Bond Derivatives and Interest Rate Derivatives Markets. An authorised financial services provider No.15886. A registered credit provider registration number NCRCP262.

DISCLAIMER

Although information has been obtained from sources believed to be reliable, Investec Wealth & Investment International ("W&I") Proprietary Limited does not warrant its completeness or accuracy. Opinions and estimates represent W&I's view at the time of going to print and are subject to change without notice.

The information contained herein is for information purposes only and readers should not rely on such information as advice in relation to a specific issue without taking financial, banking, investment or other professional advice. W&I and/or its employees may hold a position in any securities or financial instruments mentioned herein. The information contained in this document does not constitute an offer or solicitation of investment, financial or banking services by W&I. W&I accepts no liability for any loss or damage of whatsoever nature including, but not limited to, loss of profits, goodwill or any type of financial or other pecuniary or direct or special indirect or consequential loss howsoever arising whether in negligence or for breach of contract or other duty as a result of use of the or reliance on the information contained in this document, whether authorised or not. W&I does not make representation that the information provided is appropriate for use in all jurisdictions or by all investors or other potential clients who are therefore responsible for compliance with their applicable local laws and regulations. This document may not be reproduced in whole or in part or copies circulated without the prior written consent of W&I.

© 2022 Morningstar. All Rights Reserved. The information contained herein: (1) is proprietary to Morningstar and/or its content providers; (2) may not be copied or distributed; and (3) is not warranted to be accurate, complete or timely. Neither Morningstar nor its content providers are responsible for any damages or losses arising from any use of this information. Past performance is no guarantee of future results.

